

Centrifugal Compressors – Monitor and Reliability Program

Centrifugal compressor trains include the compressor, driver and the auxiliary systems such as lube oil, gas seals, gearbox, etc. They are critical assets for many production facilities.

Operators require high and consistent reliability for these assets. A regular monitoring system is considered essential to meet the operating and reliability metrics.

The recommended monitoring approach includes these activities:

- Vibration monitoring
- Performance monitoring
- Data analysis and recommendations
- Coordinated approach to link monitoring with maintenance and reliability activities

BETA Delivers Practical and Cost Effective Results

With decades of experience in managing reliability programs, Beta Machinery Analysis (BETA) has practical monitoring solutions that offer these advantages:

- *Remote Analysis*. This approach saves time and money, and is ideal for offshore facilities or other installations where a dedicated reliability team is not available.
- **Teamwork.** BETA's experts work closely with your reliability and maintenance staff to implement a predictive maintenance plan. This provides superior results (Figure 2).
- **Consistency**. Many traditional programs fail because of staff changes or other resource constraints. BETA's services ensure consistent attention to your equipment resulting in a smooth running program.
- **Cost Effective**. BETA's program is a fraction of the cost of other OEM driven approaches. You will be surprised at the reasonable monthly fee per machine. Even better, is that BETA does not require expensive software and hardware. We pull the "free" data from your existing DCS or data historian.

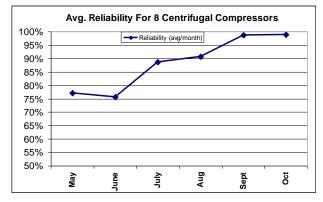




Figure 2. BETA's monitoring support helped achieve increased reliability for 8 compressor trains at offshore production facility







By trending performance variables, BETA's program catches many more problems than a traditional "condition based monitoring program" that is focused on vibration measurements. Figures 3, 4 and 5 illustrate a few common issues identified by looking at the entire compressor system, including the driver.

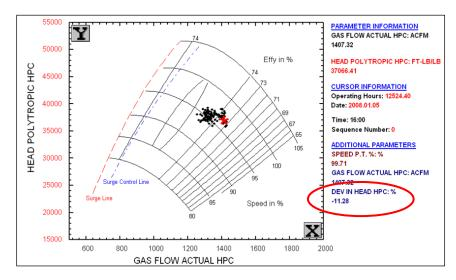


Figure 3. Compressor performance monitoring finds head significantly below baseline

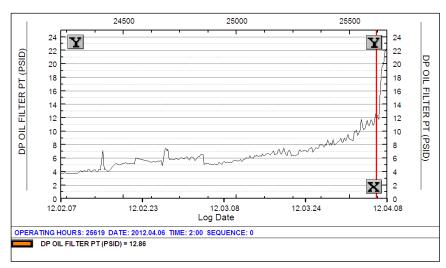
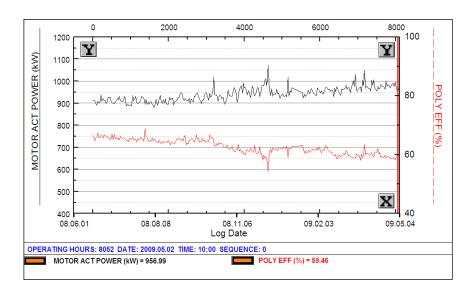
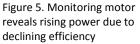


Figure 4. Lube oil system; pressure drop across filter indicates immediate action required





BETA's Service Offers Complete Protection

Component		Monitored Parameters/Attributes
Centrifugal Compressor*	Compressor performance	 head efficiency process power
	Lube oil system	 pressures temperatures cooler efficiency filter differential pressure
	Vibration	 overall vibration from proximity probes spectral analysis
	Bearings	temperaturesorbits
	Thrust balance	axial positionthrust bearing temperatures
	Gas cooler performance	- temperature drop
	Scrubbers	liquid levelpressure drop
	Dry gas seals	gas pressuresfilter differentialsflow rates
	Recycle	- surge margin
Gearbox	Vibration	 overall vibration from proximity probes spectral analysis
	Bearings	bearing temperaturesorbits
Driver* (i) Gas Turbine	Inlet filters	- differential pressure
	Axial compressor	 discharge pressure deviation from baseline inlet vane position vs. schedule
	Fuel gas system	 pressure vs. compressor discharge pressure flow rate thermal efficiency
	Turbine performance	inlet temperature deviationtemperature spread
	Lube oil system	 pressures temperatures cooler efficiency filter differential pressure
	Bearings	bearing temperaturesorbits as applicable
	Vibration	 overall vibration from proximity probes casing vibration spectral analysis
Driver* (ii) Motor	Electrical	phase currentsreal power
	Vibration	 overall vibration from proximity probes casing vibration spectral analysis
	Windings	temperaturestemperature spread
	Bearings	 bearing temperatures orbits if applicable



Vibration and Performance Monitoring on compressor and turbine

Dry Gas Seal Monitoring – a critical component of the system

Troubleshooting support at gas pipeline facility

BETA's Range of Monitoring and Support Services

- Remote Vibration Analysis your operators collect the data and send to us for analysis
- Onsite Vibration Analysis we visit your facility to monitor your equipment
- **Remote Vibration/Performance Monitoring** the recommended approach for centrifugal compressors, reciprocating compressors, and other important rotating assets
- Troubleshooting provide detailed analysis and advice on vibration issues
- Performance Assessment check performance metrics and trends
- Surge Control modeling and recommendations for managing the surge control functions on your centrifugal compressor
- Lateral and Torsional Analysis
- Small Bore Piping design and field solutions to address small bore piping problems caused by flow induced and acoustic induced vibrations, pulsations, and/or mechanical resonances
- **Other design and field services** to support rotating machines including pulsation, vibration, structural dynamics, foundations, training, etc.

Since 1967, BETA has been a pioneer in providing reliability services for rotating machines. We have a global leadership in design support and we provide monitoring services for hundreds of sites.

Contact us for application support or more information on our monitoring and reliability services, www.BetaMachinery.com

